



Step 1

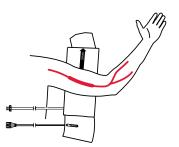
Palpate the brachial artery between the tricep and bicep.





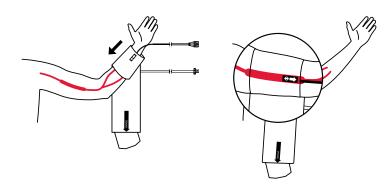
Step 2

Choose the appropriate size cuff. The cuff has range markers on both the inside and outside to ensure proper sizing.



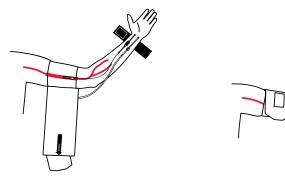
Step 3

Place the cuff on the arm. Ensure the artery marker points down the arm and the microphone is placed over the brachial artery, 3-5 cm from the elbow.



Step 4

Wrap the cuff securely around the arm. Use the wrist straps provided with the Tango M2 system to secure both the patient cable and the microphone cable to the patient's wrist as shown below.




Single-Patient Use Proper Cuff Placement Guide



Step 1

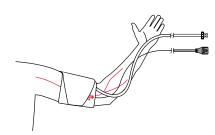
Place the microphone into the microphone pad as shown. The adhesive surface will keep the microphone inside the microphone pad.





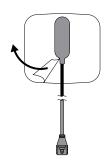
Step 5

Wrap the cuff securely around the arm. The artery marker should be over the brachial artery as shown below.



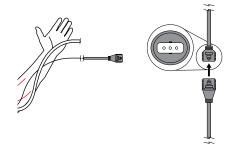
Step 2

Peel off the protective covering on the microphone pad as shown below.



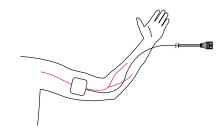
Step 6

Insert the microphone cable into the connector as shown below. The connectors can be inserted in any orientation. An audible click will be heard when a secure connection is made.



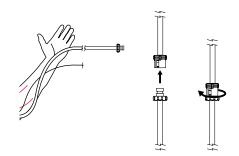
Step 3

Microphone placement is essential to the performance of the Tango M2. Place the microphone over the brachial artery, in between the bicep and tricep muscles (approximately the width of 2 fingers above the elbow crease).



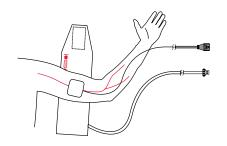
Step 7

Connect the cuff hose to the patient cable connector of the Tango M2 patient cable as shown below.



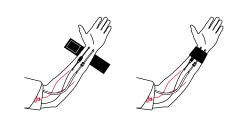
Step 4

Choose the appropriately-sized SunTech disposable cuff. The cuff has range markers on both the inside and outside to ensure proper sizing.



Step 8

Use the wrist straps provided with the Tango M2 system to secure both the patient cable and the microphone cable to the patient's wrist as shown below.







Fax: +1.919.654.2301

SunTechMed.com

SunTech Medical, Inc. EME 507 Airport Boulevard, Suite 117 Prins Morrisville, NC 27560-8200 USA 2514 Tel: + 1.919.654.2300 The 1.800.421.8626

EMERGO Europe Prinsessegracht 20 2514 AP The Hague The Netherlands SunTech Medical (Shenzhen) Co., Ltd. 105 HuanGuan South Road, Suite 15 2~3/F DaHe Community Guanlan, LongHua District, Shenzhen GuangDong PRC 518110 Tel.: + 86.755.29588810 (Sales) + 86.755.29588665 (Service) Fax: + 86.755.29588829

SunTechMed.com.CN





